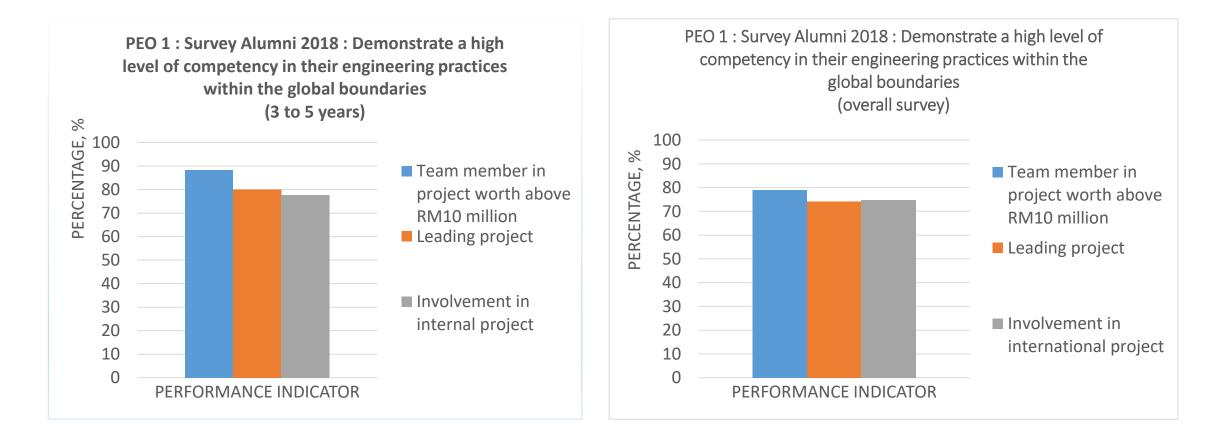
PEO ANALYSIS

ALUMNI SURVEY 2018

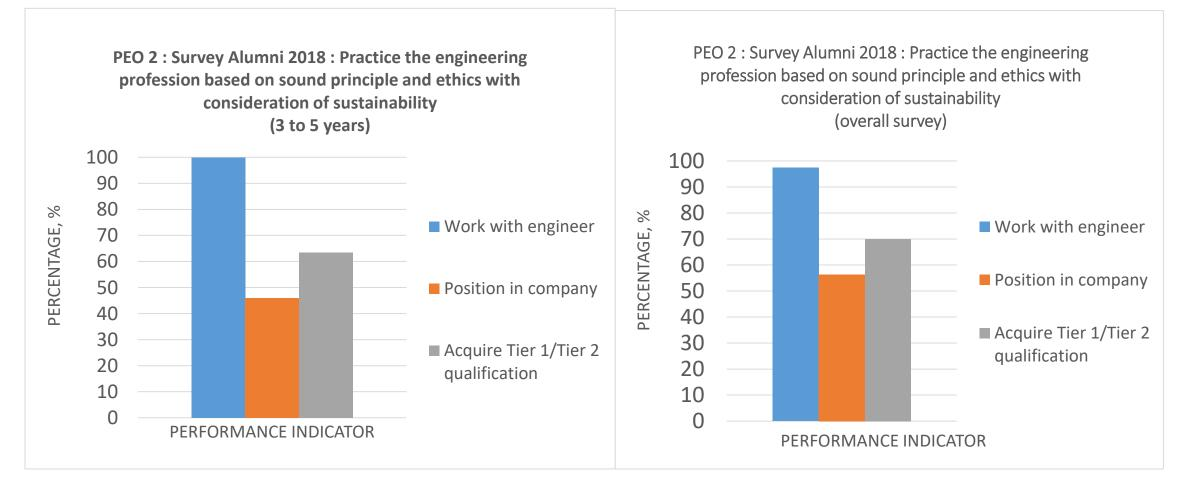
PEO 1 ANALYSIS (ALUMNI SURVEY 2018)



Performance Indicator:

- PI1: 60% of FCE graduates become a team member in a multi disciplinary project
- PI2: 40% of FCE graduates lead project
- PI3: 50% of FCE graduates involve in integrated or international project

PEO 2 ANALYSIS (ALUMNI SURVEY 2018)

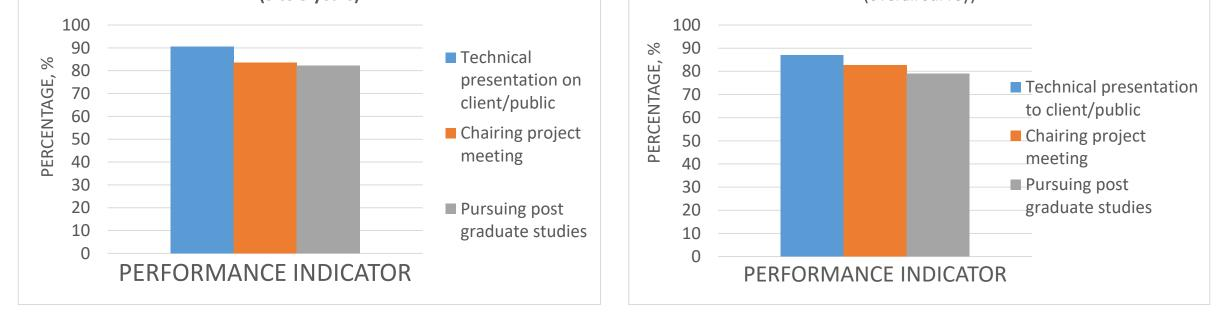


Performance Indicator:

- PI1: 60% of FCE graduates working with engineering or related company
- PI2: 40% of FCE graduates hold position as team member and above
- PI3: 40% of FCE graduates acquire Tier 1/Tier 2 qualification

PEO 3 ANALYSIS (ALUMNI SURVEY 2018)

PEO 3 : Survey Alumni 2018 Demonstrate communication and leadership skills while recognizing the need for lifelong learning for successful career development (3 to 5 years) PEO 3 : Survey Alumni 2018: Demonstrate communication and leadership skills while recognizing the need for life-long learning for successful career development (overall survey)



Performance Indicator:

- PI1: 40% FCE graduates have performed technical presentation to client
- PI2: 40% FCE graduate have chaired project meeting
- PI3: 40% FCE graduate pursue post graduate studies